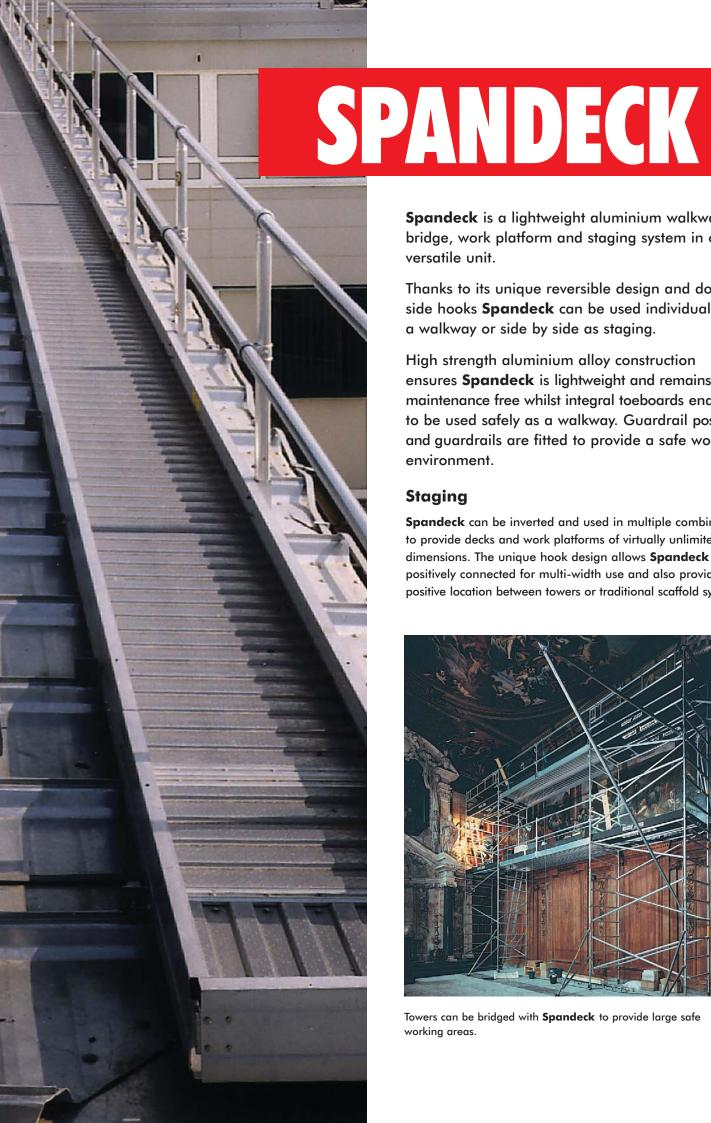
# Spandeck

Walkways & Platform Systems





**Spandeck** is a lightweight aluminium walkway bridge, work platform and staging system in one versatile unit.

Thanks to its unique reversible design and double side hooks **Spandeck** can be used individually as a walkway or side by side as staging.

High strength aluminium alloy construction ensures Spandeck is lightweight and remains maintenance free whilst integral toeboards enable it to be used safely as a walkway. Guardrail posts and guardrails are fitted to provide a safe working environment.

# Staging

Spandeck can be inverted and used in multiple combinations to provide decks and work platforms of virtually unlimited dimensions. The unique hook design allows Spandeck to be positively connected for multi-width use and also provide a positive location between towers or traditional scaffold systems.



Towers can be bridged with Spandeck to provide large safe working areas.

# **Walkways**

With almost 50 years in the business of getting people safely to high level work locations, Instant UpRight are one of the most respected manufacturers of access equipment in the world.

Spandeck Modular Walkway
Systems provide the simple,
cost - effective and safe answer
to all your high level access
requirements. Using just a
small number of standard
components, the system is easy
to specify yet is versatile enough
for the most demanding of
locations. Installation is quick
and simple and thanks to the
light weight, the need for
expensive craneage is reduced.

Because **Spandeck** Walkways are designed specifically for this application they not only give you higher performance, but in most cases actually cost you considerably less than traditional site-fabricated products.

Providing full compliance, where applicable, with BS6399 (part 1) 1996 and BS5395 (part 3) 1995, subject to detailed specification, **Spandeck** Walkway systems are manufactured using procedures approved to ISO 9001.

Our list of Worldwide client references speaks for itself, so if you need the highest quality and best price for a walkway make sure you contact us first.



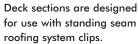
Walkways can be mounted on rollers to provide mobile Access Gantries.




Custom designed steps can be provided to cater for obstacles or changes in level.



Four way intersection deck pieces are a standard option.







John Lewis Partnership - Access to stock picking conveyor system in warehouse.



Wall bracket mounted access to soil pipes above busy thoroughfare - City College, London.



Access over profiled roof to air conditioning plant - Bath University.



The permanent installation of a suspended Spandeck walkway in the Royal Signals Museum provides access to roof work areas such as air conditioning without closing exhibition to the public.



Double width walkway in industrial laundry provides maintenance access to conveyor and prevents debris falling into machinery below.



Glasgow Rangers F.C. Stadium Roof Walkway.













Manchester Town Hall walkway over fragile roof.

SPANDECK MODULAR WALKWAY SYSTEMS



















# Roofing

**Spandeck** has become the first choice for specifiers of roof access thanks to Instant UpRight's programme of ongoing development to improve safety whilst working at height.

In conjunction with major roofing contractors and safety officers, we have a number of safety products designed to ensure safe roof access without hindering work progress.

Extensive mobile runs are created by linking **Spandeck** together and becomes mobile by unlocking the **Spandeck** Roofing trolleys and pushing the unit to the desired location.

Your safety harness simply clips to the horizontal safety line.



# **Spantrack**

**Spantrack** is an innovative new continuous safety harness track - simply clip your harness to **spantrack** to provide uninterrupted movement along the length of your Spandeck.

Trailing edge protection frames are securely fixed to the **Spandeck** by unique 'quick-fit' fixing bracket.



# **Leading & Trailing Edge Protection**

Instant UpRight have developed a method of protecting personnel on both leading and trailing edge. Leading edge protection is provided by double guardrails whilst trailing edge protection is provided by the innovative trailing edge system.



Components	Part No.	Description	Weight kg
Components		Bessilption	Wolght ng
PLATFORMS	88012	3.7m(12') Deck Length	30
	88014	4.3m(14') Deck Length	34
	88016	5.0m(16') Deck Length	39
	88018	5.5m(18') Deck Length	43
	88020	6.1m(20') Deck Length	47
	88022	6.7m(22') Deck Length	51
	88024	7.3m(24') Deck Length	55
	88030	9.1m(30') Deck Length	79
	88230	9.1m(30') Two Section	92
GUARDRAIL POSTS	88065	1.0m High	3.7
	88095	0.9m High	3.6
HANDRAILS	85016	For 3.7m Spandeck	4.1
		For 4.3m Spandeck	4.8
		For 5.0m Spandeck	5.5
		For 5.5m Spandeck	6.1
		For 6.1m Spandeck	6.8
		For 6.7m Spandeck	7.7
		For 7.3m Spandeck	8.5
		For 9.1m Spandeck	10.2
TOBOARDS	88084	Side, 1.2m x 0.15m High	1.8
	88086	Side, 1.8m x 0.15m High	2.9
	88184	End, 1.2m Long	2.5
	88186	End, 1.8m Long	3.5
ACCESSORIES	88220	Fish Plates with nut & bolts	4.4
	88110	Short Knee Brace	3.2
	88111	Long Knee Brace	3.9
	3939	Spandeck Roofing Trolley	8.6
	LPO-81	Link Bracket	3.6
	LPO-82	Purlin Anchor	2.0
	SP811-45	Trailing Edge Bracket	7.0
	9067	Tube Connector	0.2
	603	Right Angled Coupler	0.9
		J J ,	

#### **ACCESSORIES**

Integral Horizontal Safety Line system (requires harness)

Trailing Edge Protection

Spandeck Roofing Trolley

Spantrack Continuous Safety Line (requires harness).

#### STANDARD FEATURES

Quick and easy to install

Lightweight and durable

Non slip self draining surface Integral toeboards



### SDM Praha, s.r.o.

Kutnohorská 309 109 00 Praha 10

Tel.: +420 272 706 287 +420 272 702 146 Fax: +420 272 704 561 Web: http://www.sdm.cz E-mail: info@sdm.cz

# INSTANT

Instant UpRight Ltd.

Unit S1, Park West Industrial Park,

Friel Avenue, Nangor Road, Dublin 12, Ireland.

T: +353 (0)1 6209300 F: +353 (0)1 6209301

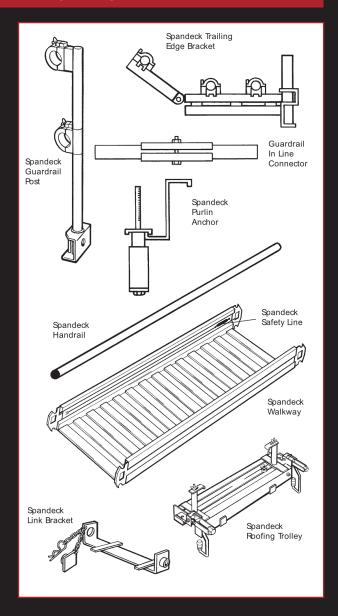
info@instantupright.com

www.instantupright.com

For safe use and assembly pleaserefer to manufacturer's assembly guide. Specifications are subject to change without notice.

The photographs in this brochure are for promotional purposes only.

Specifications subject to change without notice. Photos and diagrams in this brochure are for promotional purposes only. Refer to appropriate Instant UpRght Operator's manual for detailed instructions on the proper use and maintenance of this equipment. UpRght also manufacture a complete line of aluminium towers and aerial work platforms. Contact your Instant UpRght distributor below for information on other products.



SAFE WORKING LOADS				
Part no.	SWL			
88012	900 KG DISTRIBUTED			
88014	770 KG DISTRIBUTED			
88016	675 KG DISTRIBUTED			
88018	600 KG DISTRIBUTED			
88020	540 KG DISTRIBUTED			
88022	490 KG DISTRIBUTED			
88024	450 KG DISTRIBUTED			
88030	450 KG DISTRIBUTED			
88230	400 KG DISTRIBUTED			

